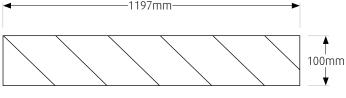


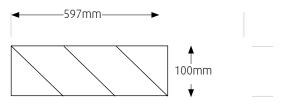
## Linear 100 Plaster Recess Wedge Installation Instructions



Mark out and precisely cut rectangular opening in ceiling. Linear 100 Plaster Recess 1200:



Linear 100 Plaster Recess 600:



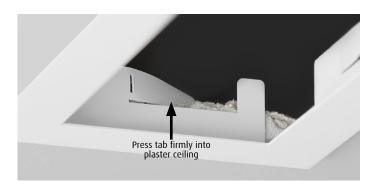
Step 2

Plug flex into plug base. Feed excess wire and the

## wedgeled into ceiling and leave beside the cut out.

## Step 3

Attach plaster frame by pushing frame into cut-out and pressing all tabs firmly into plaster, until frame is flush to ceiling.





Feed fitting back into frame opening by turning it on its side and inserting one side at a time. Drop into position on secured frame.

